
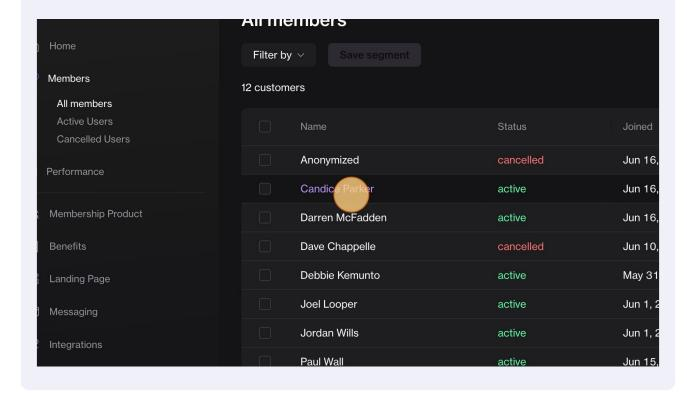
24. Adjusting Credits



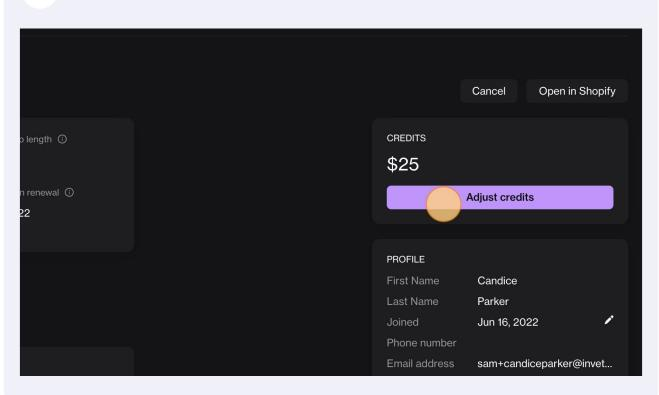
1 Navigate to your Inveterate dashboard

2 Click "Members" **INVETERATE** Good Afternoon, Andy. Setup You're well on your way to your first 50 members! Last 30 days **(i)** Performance Total Member Revenue V Active Members ~ +100% 22 \$220 Landing Page Messaging **Membership Growth Comparison** Top pro New members in the last 4 months Highest r 00 Integrations

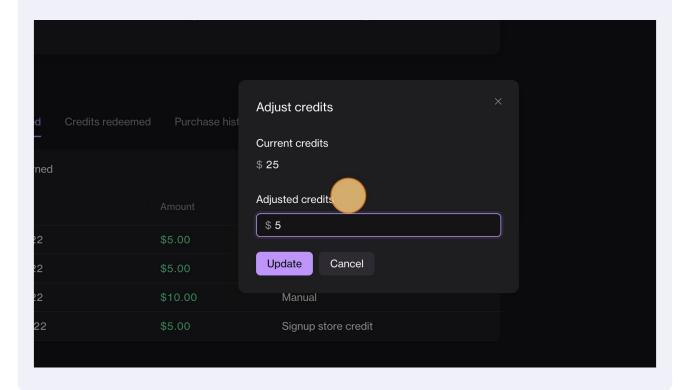
3 Find the member who's credits you want to adjust



4 Click "Adjust credits"



5 Enter the number of credits you want to add to the member's account



6 Click "Update"

